Don't Let the Pigeon Drive the Bus!








Table of Contents

Perfect Party for a Pigeon	4
Let's Draw the Pigeon!	. 5–7
Let's Make Pigeon and Duckling Finger Puppets!	. 8–9
What Would YOU Tell the Pigeon?	10
What Do YOU Want to Drive?	11
The Pigeon Wants a Maze!	12
Coloring Pages!1	3–15
Spot the Differences!	16
Pigeon Party Name Tags!	17
Match the Pigeon Pose!	18
It's a Pigeon Party! Event Poster	19
Answer Key	20
More Mo!	21









Perfect Party for a Pigeon

Use these party planning ideas for your Pigeon celebration!

Serve Snacks!

Pigeon's favorite foods include hot dogs and cookies.

Create a hot dog bar with several condiments to choose from, or consider making mini hot dogs in the form of pigs in a blanket.

For dessert, plan to serve cookies or blue frosted cupcakes.

Have a Puppet Show!

After the children make the finger puppets on pages 8 and 9, have them write a script and perform a puppet show! Having the audience in front of a couch and the puppeteers behind it makes a great puppet theater.

Duck, Duck, Pigeon

Remember Duck, Duck, Goose? This is Duck, Duck, Pigeon!

HOW TO PLAY:

All of the children except one sit in a circle facing one another. The remaining person goes around the circle, tapping each child gently on the head and saying "Duck."

When the tapper says "Pigeon," the child whose head was just touched jumps up and chases the tapper around the circle.

If the tapper can get all the way back to the pigeon's spot without getting tagged by the pigeon, the pigeon becomes the new tapper and the game continues. But if the pigeon catches the tapper, the tapper continues his or her walk around the circle for a new round.

Pass the Birthday Present

YOU'LL NEED:

- A prize
- A box
- Wrapping or tissue paper
- Music

TIP: Before you begin, place the prize in a box and wrap the box in several layers of paper.

HOW TO PLAY:

Sit all the children in a circle and start the music. Have the children pass the present around until the music stops. Whoever is holding the present at this point must tear off a layer of paper. Repeat the process until all layers of paper are removed. Whichever child removes the final layer of paper gets the prize!

Pigeon Says

HOW TO PLAY:

A fun take on the game Simon Says! Choose a leader to act as "Pigeon." He or she will call out a series of commands the children must follow. The children must do any commandment that begins with "Pigeon says." But if a child performs a task that doesn't begin with "Pigeon says," he or she is out of the game! Continue until you have one player left.





Let's Draw the Pigeon!



1. Start with a big letter "O".

(It appears in words like "Mo"!)



2. Now, draw a smaller letter "O" inside of it.

(You've drawn a doughnut!)



Next, you have a choice between two letters — "M" or "W" — but draw the letter on its side.

(You made a beak!)



4. We're going to place the eye next, which is the most important part of the drawing, because the eye shows how the character is feeling. Make sure to darken it in.

(You always look at the darkest part of a drawing first!)



Draw two lines going straight down for the neck.




Next, draw two lines across the neck for the collar.




The body is a circ-angle, a triangle and a circle combined.

(It kind of looks like an ice cream cone that's fallen over.)




The legs are two more lines straight down from the body.

(Just like the neck!)



Almost done! Draw the letter "V" three times. The first two are upside down for the feet. The third is on its side in the body for the wing.



Great job! That's an awesome Pigeon!

Once you've gotten the basic drawing down, mix it up. Move his beak, his wings, his eye, and his legs to create lots of different poses and emotions!



Practice Drawing the Pigeon

Use the guide on the left to draw your first pigeon, then draw the next one by yourself on the right!

THEA THEA
NECK
ВОРУ
LEGS

Practice Drawing the Pigeon

1
HEAD
1
NECK
1
ВОРУ
1
LEGS
•



Let's Make Pigeon and Duckling Finger Puppets!

Just follow these simple steps. You will need:



CRAYONS




SCISSORS




TAPE

Color the puppets on the next page.





2 Cut along the dashed lines to cut out the puppets.




Fold each puppet in half along the black solid line.



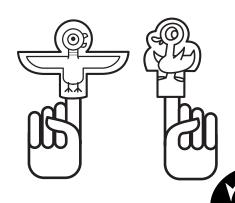
4 Cut along the dotted lines.



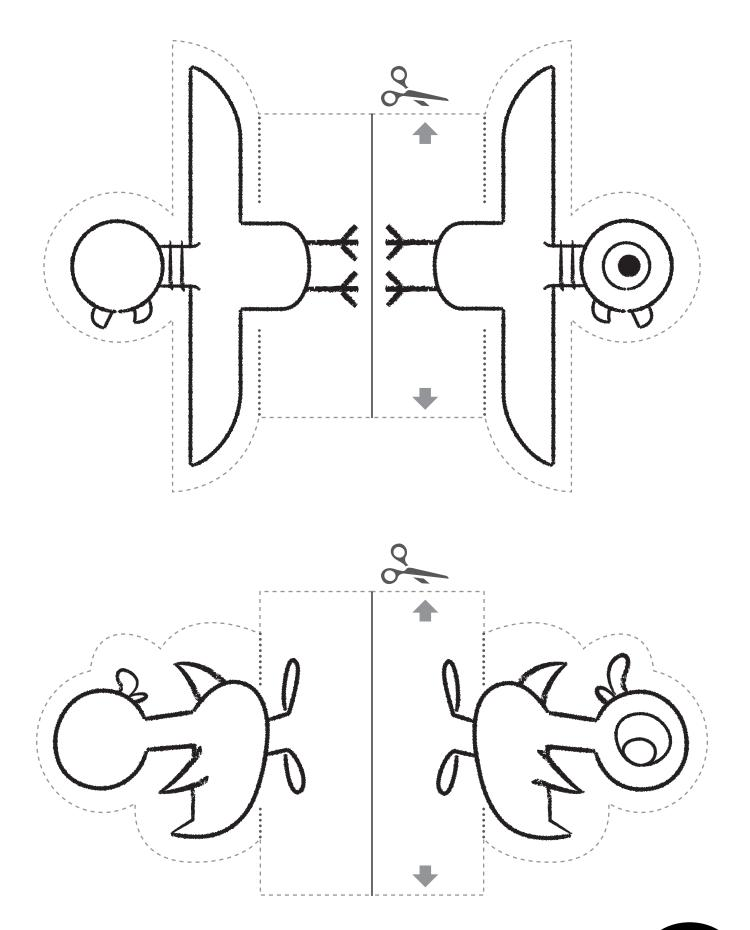


- Roll the bottom into a tube so that the arrows touch; then, tape it together. It should be a little bit bigger than your
 - finger.

6 Yay! You just made finger puppets!










What Would YOU Tell the Pigeon?


What would you say if the Pigeon asked **YOU** if he could drive the bus? Draw yourself and your response below!



What Do YOU Want to Drive?


The Pigeon wants to drive the bus, but what do **YOU** want to drive?

Draw it in the space below!




The Pigeon Wants a Maze!

Help Pigeon grab a hot dog, a bunny, a friend, and a puppy on his




Coloring Page!






Coloring Page!






Coloring Page!






Spot the Differences!

Pictures A and B are almost the same. Circle the 10 differences in picture B.









Pigeon Party Name Tags!

Have the children cut out, color, and write their names on the name tags. Use tape to attachthe name tags to each child's shirt.



















Match the Pigeon Pose!

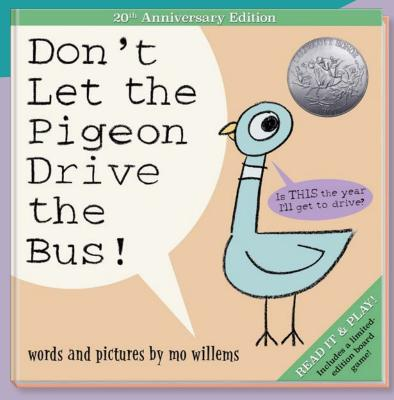
Draw a line to connect the matching Pigeon poses below.





It's a Pigeon Party!

I have dreams, you know!





Place:

Date:

Time:




Answer Key


Like I need the answers!

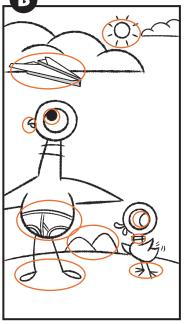


The Pigeon Wants a Maze! PAGE 12




Spot the Differences! PAGE 16





Match the Pigeon Pose! PAGE 18







Don't Let the Pigeon Drive the Rust

978-0-7868-1988-1 \$16.99



The Pigeon Finds a Hot Dog! 978-0-7868-1869-3 **\$16.99**




Don't Let the Pigeon Stay Up Late!

978-0-7868-3746-5 \$16.99



The Pigeon Wants a Puppy! 978-1-4231-0960-0 \$16.99



The Duckling Gets a Cookie!? 978-1-4231-5128-9 \$16.99




The Pigeon Needs a Bath! 978-1-4231-9087-5 \$16.99



The Pigeon HAS to Go to School!

978-1-368-04645-9 **\$16.99**



The Pigeon Will Ride the **Roller Coaster!**

978-1-454-94686-1 **\$17.99**



Don't Let the Pigeon Drive the **Bus! 20th Anniversary Edition**

978-1-368-09023-0 \$19.99



The Pigeon Has Feelings,

978-0-7868-3650-5 \$6.99



The Pigeon Loves Things That Go!

978-0-7868-3651-2 **\$6.99**



The Pigeon Needs a Bath Book!

978-1-368-04632-9 \$8.99



It's a Busload of Pigeon Books! 978-1-4847-2584-9 \$24.99

Spanish Editions



conduzca el autobús!

978-1-4231-4052-8 \$7.99



¡La Paloma encuentra un perro caliente!

978-1-4231-4051-1 \$9.99



Don't Let the Pigeon Drive the Bus! (Big Book Edition)

978-1-4231-4514-1 \$19.99



The Pigeon Needs a Bath Book with Pigeon Bath Toy! 978-1-368-04865-1 \$14.99

ELEPHANT & PIGGIE



My Friend Is Sad 978-1-4231-0297-7 \$9.99




Today I Will Fly! 978-1-4231-0295-3 \$9.99




I Am Invited to a Party! 978-1-4231-0687-6 \$9.99




There Is a Bird on Your Head! 978-1-4231-0686-9 \$9.99



I Love My New Toy! 978-1-4231-0961-7 \$9.99




Friend! 978-1-4231-0962-4 \$9.99



Are You Ready to Play Outside? 978-1-4231-1347-8 \$9.99



Watch Me Throw the 978-1-4231-1348-5 \$9.99



Elephants Cannot Dance! 978-1-4231-1410-9 \$9.99




Pigs Make Me Sneeze! 978-1-4231-1411-6 \$9.99




I Am Going! 978-14231-1990-6 \$9.99




Can I Play Too? 978-1-4231-1991-3 \$9.99



We Are in a Book! 978-1-4231-3308-7 \$9.99



I Broke My Trunk! 978-1-4231-3309-4 \$0.00




Should I Share My Ice Cream? 978-1-4231-4343-7 \$9.99




Happy Pig Day! 978-1-4231-4342-0 \$9.99



Listen to My Trumpet! 978-1-4231-5404-4 \$9.99



Let's Go for a Drive! 978-1-4231-6482-1 \$9.99



A Big Guy Took My Ball! 978-1-4231-7491-2 \$9.99




I'm a Frog! 978-1-4231-8305-1 \$9.99



My New Friend Is So Fun! 978-1-4231-7958-0 \$9.99



Waiting Is Not Easy! 978-1-4231-9957-1 \$9.99



I Will Take a Nap! 978-1-4847-1630-4 \$9.99



I Really Like Slop! 978-1-4847-2262-6 \$9.99



The Thank You Book 978-1-4231-7828-6 \$9.99



Elephant & Piggie: The Complete Collection 978-1-368-02131-9 \$150.00




ELEPHANT & PIGGIE'S new favorite books!



The Cookie Fiasco 978-1-4847-2636-5 \$9.99



We Are Growing! 978-1-4847-2635-8 \$9.99



The Good for Nothing **Button!**

978-1-4847-2646-4 \$9.99



It's Shoe Time! 978-1-4847-2647-1 \$9.99



The Itchy Book! 978-1-368-00564-7 \$9.99



Harold & Hog Pretend 978-1-368-02716-8 \$9.99

What About Wormsla

What About Worms!? 978-1-368-04573-5 **\$9.99**




978-1-368-06696-9 **\$10.99**



978-1-368-07584-8 **\$10.99**





I Lost My Tooth! 978-1-368-02457-0 \$12.99



Who Is the Mystery Reader? 978-1-368-04686-2 \$12.99



I Want to Sleep Under the Stars! 978-1-368-05335-8 \$12.99



Guess What!? 978-1-368-07093-5 \$12.99



The FRUSTRATING Book! 978-1-368-07482-7 \$12.99




¡He perdido un diente! 978-1-368-05611-3 **\$12.99**



¿Quién es el Misterioso Lector? 978-1-368-07164-2 \$12.99

MORE MO!



BecauseWritten by Mo Willems,
illustrated by Amber Ren
978-1-368-01901-9 **\$17.99**




A Busy Creature's Day Eating! 978-1-368-01352-9 **\$17.99**




A Busy Creature's Day Eating! (Board Book)

978-1-368-04129-4 \$8.99



Sam, the Most Scaredy-Cat Kid in the Whole World

978-1-368-00214-1 **\$17.99**



Leonardo, the Terrible Monster

978-0-7868-5294-9 **\$18.99**




Welcome: A Guide for New Arrivals

978-1-4847-6746-7 **\$15.99**



Nanette's Baguette

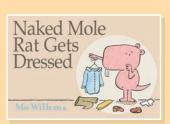
978-1-4847-2286-2 **\$17.99**




City Dog, Country Frog Written by Mo Willems, illustrated by Jon J Muth 978-1-4231-0300-4 **\$17.99**



The Story of Diva and Flea 978-1-4847-2284-8 \$14.99




Naked Mole Rat Gets Dressed 978-1-4231-1437-6 **\$16.99**



Edwina, the Dinosaur Who Didn't Know She Was Extinct


978-0-7868-3748-9 \$17.99




Time to Pee! 978-0-7868-1868-6 **\$16.99**



Time to Say "Please"! 978-0-7868-5293-2 **\$16.99**



Opposites Abstract 978-1-368-07097-3 **\$14.99**



Don't Pigeonhole Me! Two Decades of the Mo Willems Sketchbook 978-1-4231-4436-6 **\$40.00**

Knuffle Bunny




Knuffle Bunny: A Cautionary Tale 978-0-7868-1870-9 \$17.99



El Conejito Knuffle: Un cuento aleccionador 978-1-4231-0567-1 \$7.99



Knuffle Bunny Too: A Case of Mistaken Identity 978-1-4231-0299-1 \$17.99




Knuffle Bunny Free: An Unexpected Diversion 978-0-0619-2957-1 \$18.99

ACTIVITY BOOKS




Don't Let the Pigeon Finish This Activity Book! 978-1-4231-3310-0 \$19.99



We Are in an ART-ivity Book! 978-1-4847-9816-4 \$14.99



Doodling 101: A Silly Symposium 978-1-368-07501-5 \$19.99



Mo Willems, a number one New York Times best-selling author and illustrator, has Identity). Don't Let the Pigeon Drive the Bus! was also an inaugural inductee into the series has been awarded two Theodor Seuss Geisel Medals (for There Is a Bird on Your Book!, I Broke My Trunk!, Let's Go for a Drive!, A Big Guy Took My Ball!, and Waiting Is Not Easy!).